

EAGLE PRO / 2244 11ft Service Body Standard Specifications

Body Materials

- 12 ga and 14 ga A60 galvanneal cabinet panels
- 11 ga A60 galvanneal single panel doors with stainless steel hinges
- 3" structual C channel long sills run full length
- 12 ga 2x4 formed C channel cross rails on 11" centers
- 14 ga A60 galvanneal treadplate deck floor
- 11ga workbench top

Body Dimensions

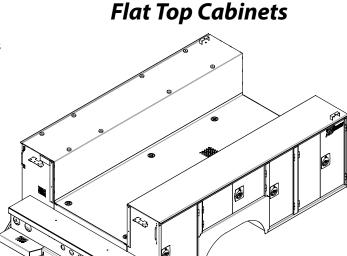
- 96" Max Cabinet width, 98.5" Overall Body Width @ drip rails
- 22.5" Overall cabinet depth with 21" inside depth clearance
- 44" Overall cabinet height
- 51" x 132" Deck Area
- 25" Deck Side Height
- 15" workbench with full through cabinet
- 8" treadplate step and integrated vise mount

Standard Features

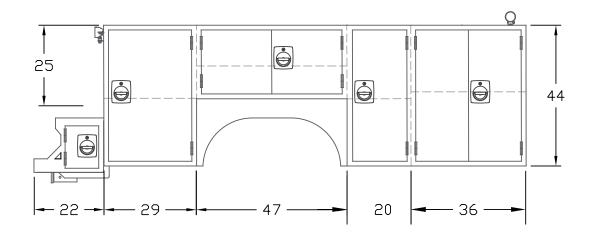
- 119 Cubic feet of storage capacity
- Stainless Steel wrap around chip guard full height on front of cabinets
- Full length rain gutter
- Galvanized infinitely adjustable shelving (7 shelf kit) 250 lb capacity
- 3 point locking door system features blind mounted door handles for security
- Polished stainless steel door handles feature compression latching
- (6) Flush mounted cargo tie downs
- Stainless Steel grab handles
- Stainless Steel spring loaded door checks
- Body mounted back-up alarm
- Automotive bulb, steelbacked weather stripping between doors and cabinets
- Plug and Play harnessing
- Body is fully sanded, chemically washed and prepped prior to paint
- 3 step Paint Process with PPG Delfleet Polyurethane topcoat exterior and interior
- Body is fully undercoated
- LED Lights and reflectors are mounted per DOT specifications
- 2 1/2" Class V receiver hitch rated @ 1,800 lbs tongue weight and 18,000 lbs Gross Trailer Weight
- LED Interior/ Exterior Lighting
- Standard mounting points for air compressor and welder
- Mud Flaps

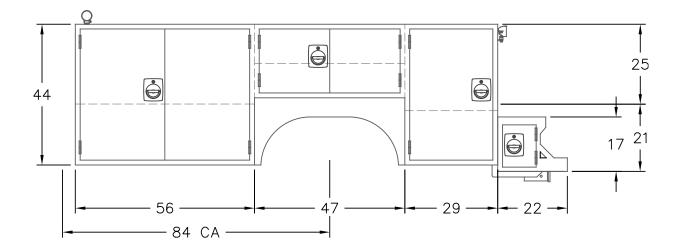
Options

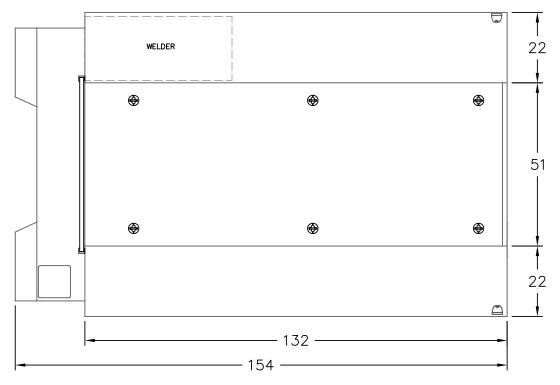
- Rollout Drawers and Bolt bins Welders Cabinet Strip Lighting Bedliner Deck Covers Lube Kits
- Gas Compressors Fold Down Step/Hand Rail -Oxy/Acetylene mounting brackets w/ vent
- High performance cabinet pressurization system with filtered air



EAGLE PRO / 2244 11ft Service Body Dimensions







Page # 2